Hydrochecks Series 43

Bore ø 40 Regulated thrust or return stroke Skip-Stop function



The Series 43 hydrocheck units are available with two different types of control: regulated outward movement and fast return; or fast outward movement and regulated return. These hydrochecks come complete with an oil surge tank which ensures automatic equalization.

Speed variation is obtained by means of an incorporated flow regulator designed to allow comprehensive and constant use. Upon request, they can be supplied with an incorporated stop valve or an acceleration valve or both. To restore oil when the minimum level in the surge tank is reached, use oil OLIR-40 and pump Mod. 43N-PMP.

GENERAL DATA

Type of construction	with tie-rods
Operation	regulated thrust or return stroke
Controllable load	max. 500 kg (including inertia or moving masses)
Operating temperature	-10°C +70°C
Fluid	special hydraulic oil (contact our engineers)
Speed	minimum: 14mm/min maximum: 15 m/min (in non regulated direction)
Standard stroke	50, 100, 150, 200 (special stroke available on request)
Type of mounting	feet Mod. B-40 (see B-41-40 for dimensions)
Special designs	with STOP or SKIP and SKIP/STOP valve



CODIN	IG EXAMPLE
43	N - P S O - 40 - 200
43	SERIES
Ν	N = standard S = special
Ρ	L = tank in series P = tank parallel
S	S = thrust (rod return regulated) T = traction (rod thrust regulated)
0	A = SKIP valve B = SKIP + STOP valve V = STOP valve O = standard
40	BORE: 40 mm
200	STROKE in mm.

1

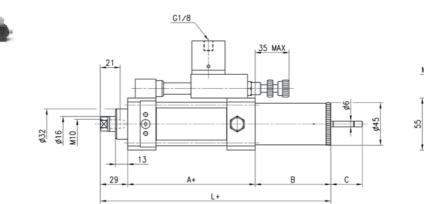


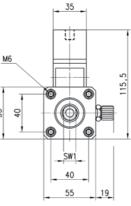
GENERAL CATALOGUE > Release 8.1

Hydrocheck Mod. 43N-LTO-40

30 35 MAX 21 M6 þ#O 80 0 6 000 22 Ø45 θ 55 \$ \bigcirc 1 ø32 ø16 M10 0 0 + = add the stroke 13 SW1 29 В С A+ 40 55 19 L+ DIMENSIONS

Mod.	Strokes (mm)	A+	В	С	L+	SW1
43N-LTO-40	50-100	85	80	32	194	13
43N-LTO-40	150-200	85	100	47	214	13





DIMENSIONS

1

+ = add the stroke

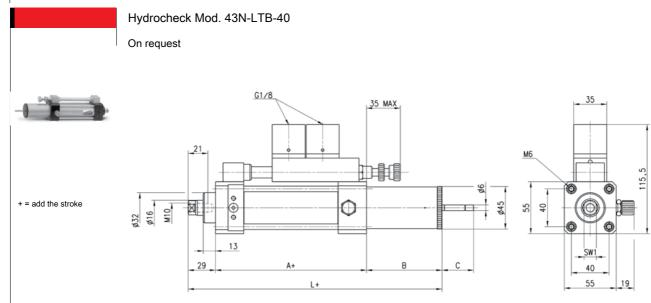
-9

DIMENSIONS						
Mod.	Strokes (mm)	A+	В	С	L+	SW1
43N-LTA-40	50-100	85	80	32	194	13
43N-LTA-40	150-200	85	100	47	214	13
43N-LTV-40	50-100	85	80	32	194	13
43N-LTV-40	150-200	85	100	47	214	13

The company reserves the right to vary models and dimensions without notice. Products designed for industrial applications. Sale to general public is forbidden.

On request





DIMENSIONS

DIMENSIONS						
Mod.	Mod. Strokes (mm)		В	С	L+	SW1
43N-LTB-40	50-100	85	80	32	194	13
43N-LTB-40	150-200	85	100	47	214	13

Hydrocheck Mod. 43N-PTO-40 On request -) 30 21 M6 H 0 0 © © 70 000 75 ø16 M10 \bigcirc 52 9 45 П ø32 0 ര + = add the stroke 13 С B SW1 40 29 A+ 22 L+ 35 MAX 55 44 DIMENSIONS Mod. Strokes (mm) в SW1 A+ С L+ 43N-PTO-40 50 85 100 32 114 13 43N-PTO-40 100 85 105 32 114 13 43N-PTO-40 150-200 85 125 47 114 13

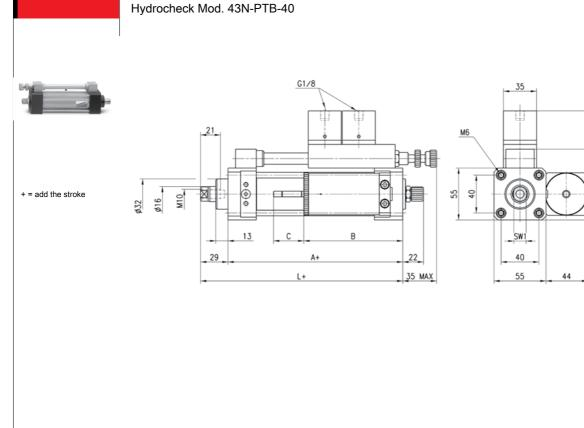


Hydrocheck Mod. 43N-PTA-40 and 43N-PTV-40

G1/8 35 U Ш 21 M6 115,5 0 0 © © 2 θ ø16 M10 × 0 H. 55 40 $(\bigcirc$ + = add the stroke \$2 \$32 ര 0 13 С SW1 B 40 29 A+ 22 35 MAX 55 44 L+

DIMENSIONS

DIMENSION						
Mod.	Strokes (mm)	A+	В	С	L+	SW1
43N-PTA-40	50	85	100	32	114	13
43N-PTA-40	100	85	105	32	114	13
43N-PTA-40	150-200	85	125	47	114	13
43N-PTV-40	50	85	100	32	114	13
43N-PTV-40	100	85	105	32	114	13
43N-PTV-40	150-200	85	125	47	114	13



DIMENSIONS Mod. Strokes (mm) в SW1 A+ С 1+ 43N-PTB-40 50 85 100 32 114 13 43N-PTB-40 100 85 105 32 114 13 43N-PTB-40 150-200 85 125 47 114 13

The company reserves the right to vary models and dimensions without notice. Products designed for industrial applications. Sale to general public is forbidden. 115,5

70

45



Hydrocheck Mod. 43N-PSO-40

21

29

ø16 M10

\$32

0

0

13

В

2

45

75

30

 \bigcirc

SW1

40

55

0

0

۲

44

0

0

М6

55

9

22

35 MAX

000



DIMENSIONS	
Mod.	

+ = add the stroke

Mod.	Strokes (mm)	A+	В	С	L+	SW1
43N-PSO-40	50	85	100	32	114	13
43N-PSO-40	100	85	105	32	114	13
43N-PSO-40	150-200	85	125	47	114	13

С

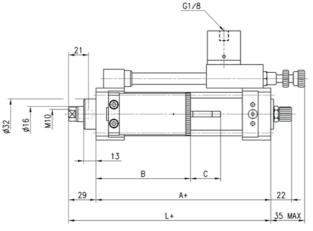
A+

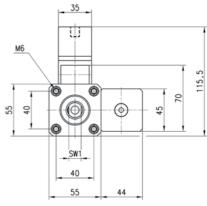
L+

Hydrocheck Mod. 43N-PSA-40 and 43N-PSV-40

On request

+ = add the stroke



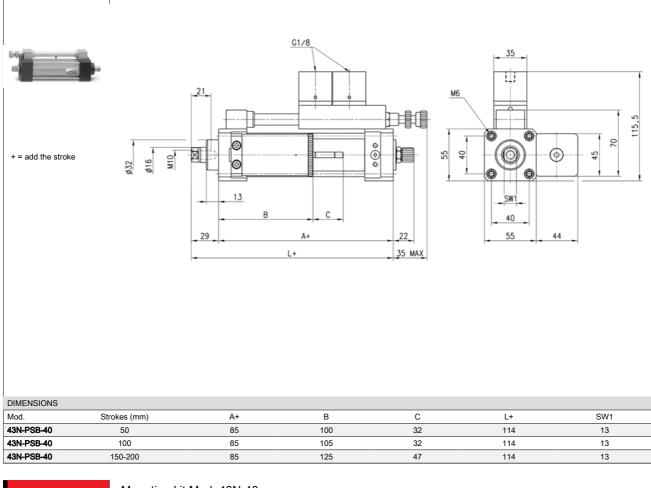


DIMENSIONS

Mod.	Strokes (mm)	A+	В	С	L+	SW1
43N-PSA-40	50	85	100	32	114	13
43N-PSV-40	50	85	100	32	114	13
43N-PSA-40	100	85	105	32	114	13
43N-PSV-40	100	85	105	32	114	13
43N-PSA-40	150-200	85	125	47	114	13
43N-PSV-40	150-200	85	125	47	114	13



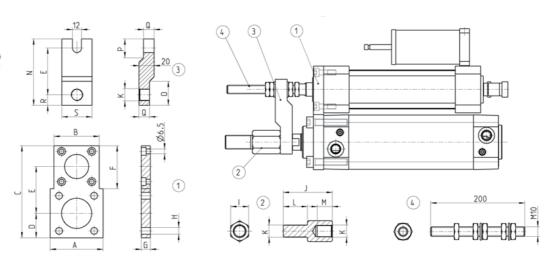
1





Hydrocheck Mod. 43N-PSB-40

Hydrocheck mounting kit for cylinders Ø 40 - 50 - 63 - 80.



DIMENSION	S																		
Mod.	А	В	С	D	Е	F	G	Н	I	J	к	L	М	Ν	0	Р	Q	R	S
43N-40-40	60	-	110	26,5	56	-	12	7	19	47	M12X1,25	24	14	80	25	25	14	12	40
43N-40-50	70	60	122	32,5	62	57	12	9	24	65	M16X1,5	32	20	88	32	25	14	14	40
43N-40-63	80	60	132	37,5	67	57	20	9	24	65	M16X1,5	32	20	93	32	25	14	14	40
43N-40-80	100	60	152	47,5	77	57	20	11	30	78	M20X1,5	40	25	107	-	-	-	18	50

The company reserves the right to vary models and dimensions without notice. Products designed for industrial applications. Sale to general public is forbidden.





Hydrocheck restore pump Mod. 43N-PNP

Pump for refilling hydraulic speed regulator



1

