Pressure regulators Series MC


Ports G1/4, G3/8 and G1/2 Modular



GENERAL DATA

Construction	modular, compact, diaphragm type										
Materials	ama, brass, NBR, technopolymer										
Ports	G1/4 G3/8 G1/2										
Weight	kg 0,323 0,644 0,624										
Pressure gauge ports	G1/8										
Mounting	in-line wall or console mounting (in any position)										
Operating temperature	0°C ÷ 50°C										
Finishing	enamelled										
Inlet pressure	0 ÷ 16 bar										
Outlet pressure	0.5 ÷ 10 bar or 0 ÷ 4 bar										
Nominal flow	see graph										
Secondary pressure relieving	standard										



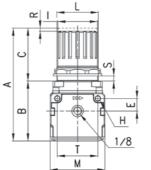


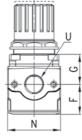
3

Pressure regulators Series MC



ţ



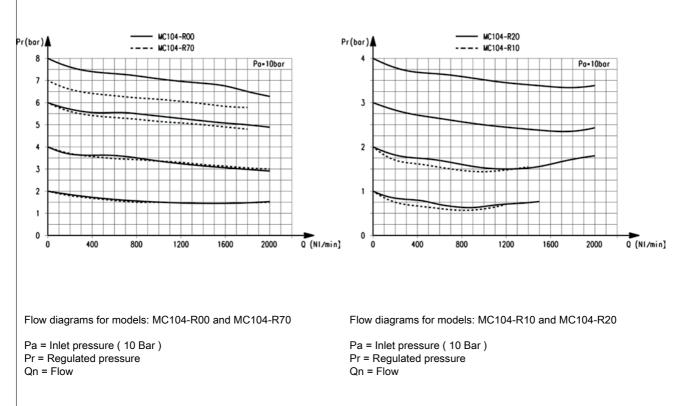


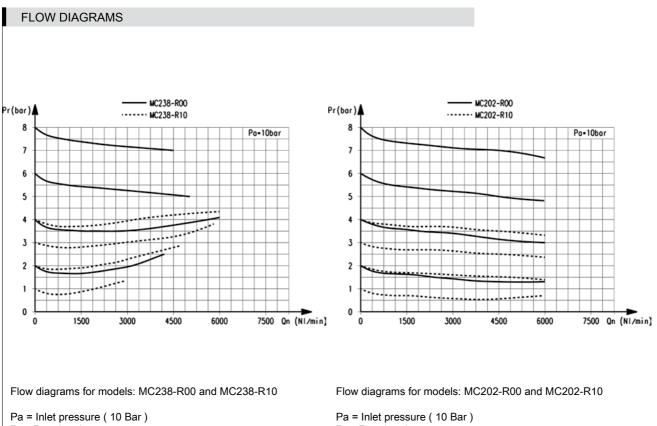
DIMENSIONS															
Mod.	А	В	С	E	F	G	Н	1	L	М	Ν	R	S	Т	U
MC104-R00	94	56	38	11	28,5	27,5	4	28	30X1,5	45	45	3	0÷6	35	G1/4
MC238-R00	127	67	60	14	34	35	5	45	47X1,5	62	60	3,5	0÷9	46	G3/8
MC202-R00	127	67	60	14	34	35	5	45	47X1,5	62	60	3,5	0÷9	46	G1/2



02

FLOW DIAGRAMS





Pa = Inlet pressure (10 Ba Pr = Regulated pressure Qn = Flow Pa = Inlet pressure (10 Bar) Pr = Regulated pressure Qn =Flow

